

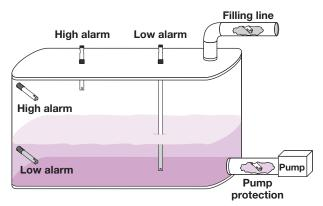
Echotel[®] Model 940/941 Ultrasonic Level Switch

DESCRIPTION

Echotel® Model 940 and 941 Ultrasonic Level Switches are compact integral units that utilize pulsed signal technology to perform high or low level measurement in a wide variety of liquid applications. These switches feature a 316 stainless steel tip-sensitive transducer that is offered in a variety of NPT, flanged, and hygienic process connections. The compact electronics are completely encapsulated just above the process fitting. The Magnetrol® Model 940 offers a 1-amp SPDT relay output. The Model 941 has a mA current shift output.

FEATURES

- Pulsed electronics for excellent performance in difficult process conditions and superior immunity from sources of electromagnetic noise
- Tip-sensitive transducer gap provides reliable operation by draining viscous liquids and shedding foam in turbulent applications
- Safety Integrity Level (SIL) data (FMEDA analysis) is available. Model 940 is suitable for SIL 2 loops. Model 941 is suitable for SIL 1 loops.
- Extremely compact unit is easily installed in areas where access space is limited
- 1 amp SPDT relay output (940), or mA current shift (941) output
- No calibration or configuration necessary





Model 940/941 with ¾" NPT

Model 940/941 with Tri-Clamp® fitting

APPLICATIONS

The Model 940/941 can be applied in a wide variety of high or low liquid level applications, pump protection, and fill line monitoring as shown in the diagram at the left. These compact units can also be installed in the interstitial space between two tank walls for fluid leak detection.

Small size and simplicity of installation make these units ideal for OEM skids as a low cost, yet high performance level measurement solution. They are also the perfect replacement for older floats, conductivity switches, and tuning forks.

Typical Mounting Orientations

TECHNOLOGY

Ultrasonic energy detects the presence or absence of liquid in a tip sensitive transducer gap. The principle behind contact ultrasonic technology is that high frequency sound waves are easily transmitted across a transducer gap in the presence of liquid, but are attenuated when the gap is dry.

The transducer uses a pair of piezoelectric crystals that are encapsulated in epoxy at the tip of the transducer. The crystals are made of a ceramic material that vibrates at a given frequency when subjected to an applied voltage. The transmit crystal converts the applied voltage from the electronics into an ultrasonic signal. When liquid is present in the gap, the receive crystal is able to sense the ultrasonic signal from the transmit crystal and convert it back to an electrical signal. This signal is sent to the electronics to indicate the presence of liquid in the transducer gap. When there is no liquid present, the ultrasonic signal is attenuated and is not detected by the receive crystal.

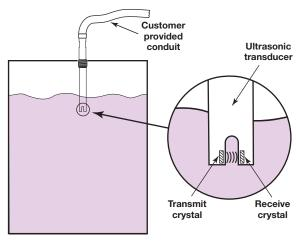


Figure 1 Ultrasonic signal transmission across transducer gap

SPECIFICATIONS

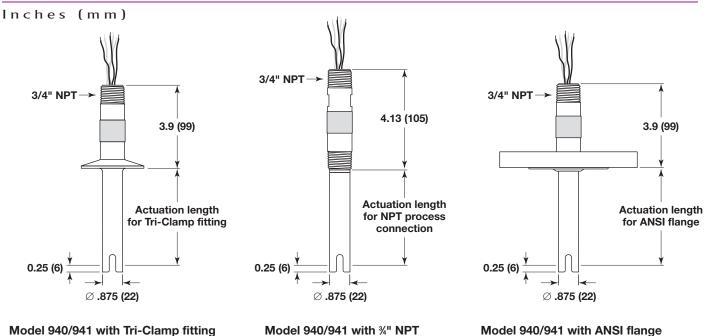
Electrical:			
Power Supply:		12-35 VDC	
Power Consumption:		Less than 1 Watt	
Signal Output:	Model 940:	SPDT relay, 1 amp @ 30 VDC, 0.5 amp @ 125 VDC, 0.5 amp @ 150 VAC	
	Model 941:	Dry Gap: 8 mA (±1 mA), Wet Gap: 16 mA (±1 mA)	
Cabling: 1		18" (457 mm) flying leads of 18 AWG wires	
Repeatability:		0.078" (2 millimeters)	
Response Time:		½ second typical	
Environmental:			
Ambient Temperature:		-40° to +185° F (-40° to +85° C)	
Process Temperature:		-40° to +185° F (-40° to +85° C)	
Maximum Pressure:		2000 psig (138 bar) for 1" (3 cm) and 2" (5 cm) transducers	
		1500 psig (103 bar) for transducers longer than 2" (5 cm)	
Shock		ANSI/ISA-S71.03 Class SA1	
Vibration		ANSI/ISA-S71.03 Class VC2	

AGENCY APPROVALS

AGENCY	APPROVED MODELS	PROTECTION METHOD	AREA CLASSIFICATION
FM & CSA	94X-XXXX-XXX	Non-Incendive	Class I, Div. 2,Groups A,B,C, & D Class II, Div. 2, Groups E,F, & G Class III, Type 4X, IP 66, T4
	941-XXXX-XXX	Intrinsically Safe	Class I, Div. 1,Groups A,B,C, & D Class II, Div. 1, Groups E,F, & G Class III, Type 4X, IP 66, T4



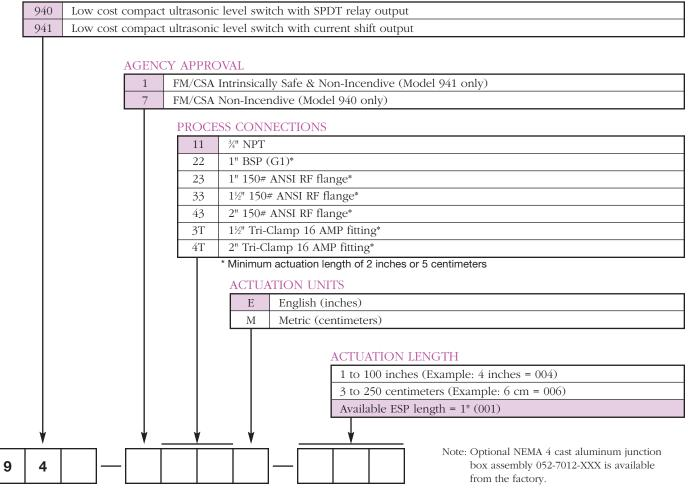
SPECIFICATIONS



MODEL NUMBER

Models available for quick shipment, usually within one week after factory receipt of a complete purchase order, through the Expedite Ship Plan (ESP)

BASIC MODEL NUMBER





ESP

Expedite Ship Plan The quality assurance system in place at MAGNETROL guarantees the highest level of quality throughout the company. MAGNETROL is committed to providing full customer satisfaction both in quality products and quality service. The MAGNETROL quality assurance system is registered to ISO 9001 affirming its commitment to known international quality standards providing the strongest assurance of product/service quality available.

Several ECHOTEL switches are available for quick shipment, usually within one week after factory receipt of a purchase order, through the Expedite Ship Plan (ESP).

Models covered by ESP service are color coded in the selection data charts.

To take advantage of ESP, simply match the color coded model number codes (standard dimensions apply).

ESP service may not apply to orders of ten units or more. Contact your local representative for lead times on larger volume orders, as well as other products and options.

WARRANTY



All MAGNETROL electronic level and flow controls are warranted free of defects in materials or workmanship for one full year from the date of original factory shipment.

If returned within the warranty period; and, upon factory inspection of the control, the cause of the claim is determined to be covered under the warranty; then, MAGNETROL will repair or replace the control at no cost to the purchaser (or owner) other than transportation. MAGNETROL shall not be liable for misapplication, labor claims, direct or consequential damage or expense arising from the installation or use of equipment. There are no other warranties expressed or implied, except special written warranties covering some MAGNETROL products.

For additional information, see Instruction Manual 51-647.



5300 Belmont Road • Downers Grove, Illinois 60515-4499 • 630-969-4000 • Fax 630-969-9489 • www.magnetrol.com 145 Jardin Drive, Units 1 & 2 • Concord, Ontario Canada L4K 1X7 • 905-738-9600 • Fax 905-738-1306 Heikensstrat 6 • B 9240 Zele, Belgium • 052 45.11.1 • Fax 052 45.09.93 Regent Business Ctr., Jubilee Rd. • Burgess Hill, Sussex RH15 9TL U.K. • 01444-871313 • Fax 01444-871317

Copyright © 2011 Magnetrol International, Incorporated. All rights reserved. Printed in the USA. Performance specifications are effective with date of issue and are subject to change without notice. Magnetrol, Magnetrol logotype and Echotel are registered trademarks of Magnetrol International, Incorporated. Tri-Clamp is a registered trademark of Ladish Co.

BULLETIN: 51-136.2 EFFECTIVE: September 2009 SUPERSEDES: August 2006